

Motor run capacitors

400 V; class A; 85 °C / 450 V; class B; 85 °C

Series/Type: B32350/B32352 – MotorCap P2 Compact

Date: June 2009 Version: 3.0

© EPCOS AG 2009. Reproduction, publication and dissemination of this data sheet, enclosures hereto and the information contained therein without EPCOS' prior express consent is prohibited.



Motor run capacitors

B32350/B32352 – MotorCap P2 Compact

Construction

- Dielectric: polypropylene film
- Electrode: segmented metallized film
- Plastic can and top material to IEC 60335-1
- Dry type

Features

- Self-healing properties
- Low dissipation factor
- P2 safety class to IEC 60252-1 2001-02
- High insulation resistance
- IEC/EN 60335-1 compatible

Typical applications

 For general sine wave applications, mainly as motor run capacitor

Terminals

- B32350 single fast-on: 6.3 × 0.8 mm
- B32352 double fast-on: 6.3 × 0.8 mm

Mounting parts (optional)

- Threaded stud at bottom of can (M8, max. torque = 5 Nm)
- Fast fixation for mounting into a hole of Ø 8 mm

Technical data and specifications	
Reference standards	IEC 60252-1 2001-02 / EN 60252 2001
Safety class to IEC 60252-1 2001-02	P0
	P2
Life expectancy to IEC 60252 2001	400 V/85 °C: 30000 h (class A)
	450 V/85 °C: 10000 h (class B)
Rated capacitance C _R	See dimensions table
Tolerance	±5%
Rated voltage V _R	400, 450 V AC
Rated frequency f _R	50/60 Hz
Maximum ratings	
Maximum permissible voltage V _{max}	1.1 · V_R (V _R = rated voltage)
Maximum permissible current I _{max}	1.3 \cdot I _R (I _R = rated current)





Motor run capacitors

B32350/B32352 – MotorCap P2 Compact

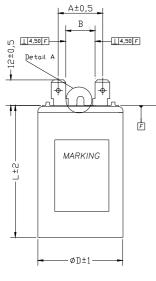
Test data			
AC test voltage terminal to terminal V _{TT}	$2 \cdot V_{B}$, 2 s (routine test)		
	2 · V _R , 60 s (type test)		
Insulation resistance R_{ins} or time constant τ at 20 °C, rel. humidity $\leq 65\%$ (minimum as-delivered values)	3,000 s		
Dissipation factor tan δ at 20 °C	$\leq 1.0 \cdot 10^{-3} (120 \text{ Hz})$		
Maximum rate of voltage rise dV/dt _{max}	10 V/μs		
Climatic data			
Climatic category	25/085/21 to IEC 60068-1		
Lower category T _{min}	–25 °C		
Upper category T _{max}	+85 °C		
Damp heat test t _{test}	21 days		
Mechanical and thermal properties			
Ball pressure test to IEC 60309-1 sec. 27.3	20 N at 125 °C		
Plastic can and top disk material	Compliant to EN 60252		
 UL 94 V2 compatible Glow wire test to IEC 60695-2-1/0 and -2-1/1 Test temperature 550 °C for I_R ≤ 0.5 A Test temperature 750 °C for I_R > 0.5 A Part is compatible to EN 60335-1 	Self-extinguish within 2 seconds of withdrawing glow wire without igniting wrapping tissue to GWIT		
Tracking Test to IEC 60112 solution A	> 250 V		
Compatibility to RoHS			
Compliance to directive 2002/95/EC	RoHS compatible		
Approvals			
VDE – 400 V/85 °C: 30,000 h (class A)	Approved		
VDE – 450 V/85 °C: 10,000 h (class B)	Approved		



Motor run capacitors

B32350/B32352 – MotorCap P2 Compact

Dimensional drawings

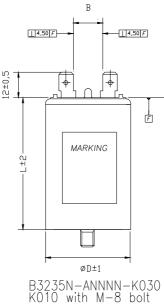


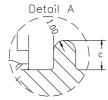
B3235N-ANNNN-K010 K010 without M-8 bolt

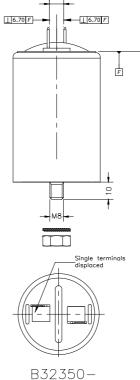
	Dimensio	n table	
Diam.D	A	Min.B	Min.C
25	12,65	6,0	4,0
30	16,15	9,5	4,5

5,3

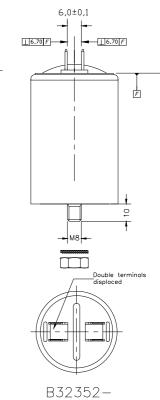
35~40 16,15 9,5



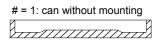


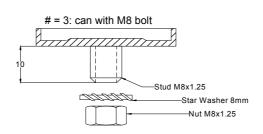


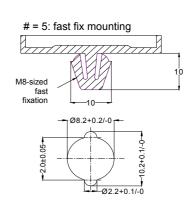
6,0±0,1



Mounting options









B32350/B32352 – MotorCap P2 Compact

Motor run capacitors

Ordering codes and packing units

V _R	C _R	Max. dimensions d × l (mm)	Max. dimensions d × l (mm)	Ordering code (composition see	Packing units
V AC	μF	B32350	B32352	below)	pcs.
400 / 450 2.0 2.5 3.0 3.5 4.0 5.0 6.0 7.0 7.5 8.0 9.0 10 11 12 12 15 16 20 2.5	2.0	25 × 50	30 × 62	B3235*A4205J0#0	112
	2.5	25 × 50	30 × 62	B3235*A4255J0#0	112
	3.0	25 × 50	30 × 62	B3235*A4305J0#0	112
	3.5	30 × 56	30 × 56	B3235*A4405J0#0	112
	4.0	30 × 56	30 × 56	B3235*A4405J0#0	112
	5.0	30 × 56	30 × 56	B3235*A4505J0#1	112
	6.0	30 × 62	30 × 71	B3235*A4605J0#0	112
	7.0	35 × 56	35 × 56	B3235*A4705J0#0	84
	7.5	35 × 56	35 × 56	B3235*A4755J0#0	84
	8.0	35 × 56	35 × 56	B3235*A4805J0#0	84
	9.0	35 × 71	35 × 71	B3235*A4905J0#0	84
	10	35 × 71	35 × 71	B3235*A4106J0#0	84
	11	40 × 72	40 × 72	B3235*A4116J0#0	60
	12	35 × 96	35 × 96	B3235*A4126J0#0	84
	12	40 × 72	40 × 72	B3235*A4126J0#0	60
	15	40 × 72	40 × 72	B3235*A4156J0#0	60
	16	40 × 72	40 × 72	B3235*A4166J0#0	60
	20	50 × 96	50 × 96	B3235*A4206J0#0	32

Composition of ordering code

- *: terminals
 - 0 single fast-on terminals
 - 2 double fast-on terminals

#: construction

- 1 plastic can
- 3 plastic can with M8 bolt
- 5 plastic can with fast fixation device, available for diameter 30 mm, 32 mm and 35 mm, others on request

A Please read "Applications warning, installation and maintenance instructions" and the "General Safety Data Sheet for Power Capacitors" issued by ZVEI, which are available on the internet at **www.epcos.com/ac_capacitors**, to ensure optimum performance and to prevent products from failing, and in worst case, bursting and fire. Information given in the data sheet reflects typical specifications. You are kindly requested to approve our product specifications or request our approval for your specification before ordering.

FK PC PM AC



The following applies to all products named in this publication:

- 1. Some parts of this publication contain statements about the suitability of our products for certain areas of application. These statements are based on our knowledge of typical requirements that are often placed on our products in the areas of application concerned. We nevertheless expressly point out that such statements cannot be regarded as binding statements about the suitability of our products for a particular customer application. As a rule, EPCOS is either unfamiliar with individual customer applications or less familiar with them than the customers themselves. For these reasons, it is always ultimately incumbent on the customer to check and decide whether an EPCOS product with the properties described in the product specification is suitable for use in a particular customer application.
- 2. We also point out that in individual cases, a malfunction of electronic components or failure before the end of their usual service life cannot be completely ruled out in the current state of the art, even if they are operated as specified. In customer applications requiring a very high level of operational safety and especially in customer applications in which the malfunction or failure of an electronic component could endanger human life or health (e.g. in accident prevention or life-saving systems), it must therefore be ensured by means of suitable design of the customer application or other action taken by the customer (e.g. installation of protective circuitry or redundancy) that no injury or damage is sustained by third parties in the event of malfunction or failure of an electronic component.
- 3. The warnings, cautions and product-specific notes must be observed.
- 4. In order to satisfy certain technical requirements, some of the products described in this publication may contain substances subject to restrictions in certain jurisdictions (e.g. because they are classed as hazardous). Useful information on this will be found in our Material Data Sheets on the Internet (www.epcos.com/material). Should you have any more detailed questions, please contact our sales offices.
- 5. We constantly strive to improve our products. Consequently, the products described in this publication may change from time to time. The same is true of the corresponding product specifications. Please check therefore to what extent product descriptions and specifications contained in this publication are still applicable before or when you place an order. We also reserve the right to discontinue production and delivery of products. Consequently, we cannot guarantee that all products named in this publication will always be available. The aforementioned does not apply in the case of individual agreements deviating from the foregoing for customer-specific products.
- 6. Unless otherwise agreed in individual contracts, all orders are subject to the current version of the "General Terms of Delivery for Products and Services in the Electrical Industry" published by the German Electrical and Electronics Industry Association (ZVEI).
- The trade names EPCOS, BAOKE, Alu-X, CeraDiode, CSMP, CSSP, CTVS, DSSP, MiniBlue, MKK, MLSC, MotorCap, PCC, PhaseCap, PhaseCube, PhaseMod, PhiCap, SIFERRIT, SIFI, SIKOREL, SilverCap, SIMDAD, SIMID, SineFormer, SIOV, SIP5D, SIP5K, ThermoFuse, WindCap are trademarks registered or pending in Europe and in other countries. Further information will be found on the Internet at www.epcos.com/trademarks.